

BALLENCE

SHOOTING DRILLS



FORM SHOTS Stand 4 ft from basket. Using one hand, bring the ball up into "L" position, release, and hold follow through.



ELBOW TO ELBOW. Start at baseline. Spin ball to right elbow (spot 1) Catch, square up and shoot. Get rebound and spi abl to left elbow (spot 2), Repeat. Can also be dor with a one dribble pull-up after catching and squaring up, or dribbling to the hoop for a layup



QUANTING	WORKOUTS 1-
20001110	WORKOUT
DAY 1	Form Shooting: 2-3 sets of 5 shots Elbow to Elbow: 2-3 sets of 20 shots Free Throws: 2-3 sets of 10 shots
DAY 2	5 Spots: 2-3 sets of 10 shots Pull Ups: 1-2 sets of 20 shots Curl Screen: 2-3 sets of 10 shots
	Beat the Cone: 2-3 sets of 20 shot Pump & Ge: 2-3 sets of 20 shots Spin to Win: 2-3 sets of 20 shot
	Form Shooting: 2-3 sets of 5 5 Spot 3s: 2-3 sets of 10 sho Flare Screen: 2-3 sets of 11



FREE THROWS Stand at free throw line. Go through e-shot routine, take a breath, relax, shoot



shoot from 5 different spots roughly 12-15 ft om the basket: right baseline, right wing, free hrow line, left wing, left baseline, Variations clude front/reverse pivoting to face basket, dribble pull ups, layups and floaters.



ORKOUT CALENDAR



IT IS ILLEGAL TO POST THIS DOCUMENT ONLINE

The material enclosed is copyrighted. You do not have resell rights or giveaway rights to the material provided herein. Only customers that have purchased this material are authorized to view it. If you think you may have an illegally distributed copy of this material, please contact us immediately. Please email support@ americancoachingacademy.com to report any illegal distribution.

Copyright © eBasketballCoach and Knowledge Spot Inc. All rights reserved.No part of this publication may be reproduced or transmitted in any form or by any means, electronic or mechanical, including photocopying or information storage and retrieval systems. It is illegal to copy this material and publish it on another web site, social media page, forum, etc. even if you include the copyright notice.

LEGAL NOTICES

While all attempts have been made to verify information provided in this publication, neither the author nor the publisher assumes any responsibility for errors, omissions or contrary interpretation of the subject matter herein. The publisher wants to stress that the information contained herein may be subject to varying state and/or local laws or regulations. All users are advised to retain competent counsel to determine what state and/or local laws or regulations may apply to the user's particular operation. The purchaser or reader of this publication assumes responsibility for the use of these materials and information. Adherence to all applicable laws and regulations, federal, state and local, governing professional licensing, operation practices, and all other aspects of operation in the US or any other jurisdiction is the sole responsibility of the purchaser or reader. The publisher and author assume no responsibility or liability whatsoever on the behalf of any purchaser or reader of these materials. Any perceived slights of specific people or organizations is unintentional. The author and publisher of this document and their employers make no warranty of any kind regarding the content of this document, including, but not limited to, any implied warranties of merchantability, or fitness for any particular purpose. The author and publisher of this document and their employers are not liable or responsible to any person or entity for any errors contained in this document, or for any special, incidental, or consequential damage caused or alleged to be caused directly or indirectly by the information contained in this document.

CONSULT YOUR PHYSICIAN

The techniques, ideas, and suggestions in this document are not intended as a substitute for proper medical advice! Consult your physician or health care professional before performing any exercise or exercise technique. Any application of the techniques, ideas, and suggestions in this document is at the reader's sole discretion and risk.

CONTENTS

Introduction	4
Shooting Drills	5
Shooting Workouts 1-5	9
Shooting Workouts 6-10	10
Shooting Workouts 11-15	11
Shooting Workouts 11-15	12
Shooting Workouts 21-25	13
Shooting Workouts 26-30	14
Workout Calendar	15
Certificate of Completion	16



WELCOME TO THE 30-DAY SHOOTING WORKOUT CHALLENGE!

Shooting has always been an important basketball skill, but it has become more important than ever in the modern era.

As defensive systems have become more advanced, spacing is at a premium, and the better you can shoot it, the more space you can create – for both yourself, and your team.

That's why we created this resource, a 30-day workout challenge designed to help players fulfill their ultimate potential as a shooter.

We compiled a list of 12 drills that cover shooting form, footwork, range, shot creation and finishing. All drills can be done by yourself, with a partner, or as part of your team practice.

These drills were then organized into 30 daily workout plans – each one lasting 12-25 minutes.

HOW TO USE THIS RESOURCE

- 1. Start by reading through the Shooting Drills section and learning how to perform each drill.
- 2. Print out a copy of the Workout Calendar and the first block of Daily Workouts (Day 1-5)
- 3. Follow the Daily Workout and record your makes and misses in the tracking section.
- 4. Check off the box in the Workout Calendar when you complete each workout.
- 5. Progress through the Daily Workouts and track your results.

NOTE: You can do the workouts for 30 days straight, or at your own pace.

Let's get started!



SHOOTING DRILLS

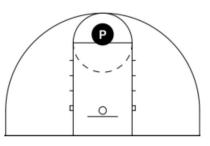
-

SHOOTING DRILLS



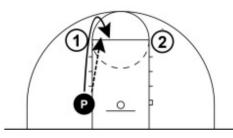
FORM SHOTS

Stand 4 ft from basket. Using one hand, bring the ball up into "L" position, release, and hold follow through.



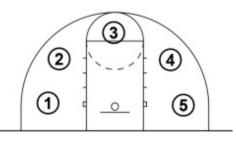
FREE THROWS

Stand at free throw line. Go through pre-shot routine, take a breath, relax, shoot.



ELBOW TO ELBOW

Start at baseline. Spin ball to right elbow (spot 1). Catch, square up and shoot. Get rebound and spin ball to left elbow (spot 2). Repeat. Can also be done with a one dribble pull-up after catching and squaring up, or dribbling to the hoop for a layup.




5 SPOTS

Shoot from 5 different spots roughly 12-15 ft from the basket: right baseline, right wing, free throw line, left wing, left baseline. Variations include front/reverse pivoting to face basket, dribble pull ups, layups and floaters.



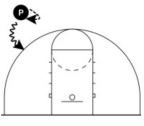
Shoot from 5 different spots behind 3-point line: right baseline, right wing, free throw line, left wing, left baseline.



Start at the 3-point line. Spin ball to self, pump fake, take one dribble towards basket. Shoot jumper, floater or finish at rim. Can also be done with a live dribble and a head fake.

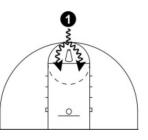
30 DAY SHOOTING WORKOUT CHALLENGE | EBASKETBALLCOACH.COM

SHOOTING DRILLS



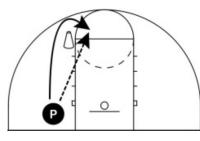
PULL UP 3'S

Start outside the 3-point line. Spin ball to self, take one dribble and shoot pull-up 3-pointer. Variation: For more conditioning, have the player must dribble to the halfcourt line after each rebound.




BEAT THE CONE

Place a cone at the top of the key. Starting from outside the 3-point line, attack the cone, make a move (crossover, behind back, inside-out). Finish with a floater or layup.



CURL SCREEN

Place a cone at the elbow. Starting from the baseline, spin the ball to free throw line, curl around cone, catch and shoot. Variations: one dribble in to paint after the catch and pull up, hard curl all the way to the hoop for the layup.

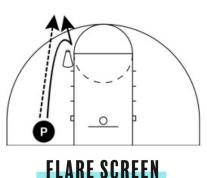


Start at the wing outside the 3-point line. Rip the ball towards the baseline, take one dribble, pull up and shoot a bank shot from 12-15 feet.



SPIN TO WIN

Post up on the baseline 5-10 feet from the basket. Spin to the baseline and finish with a reverse layup on the other side. Variations include facing up and shooting, pullups, fakes, and spins to the middle.



Place a cone at the elbow. Starting from the baseline, spin the ball to 3-point line, fake the curl, flare behind the cone to catch and shoot the three. Variations: pump fake on catch and dribble pull-up.

30 DAY SHOOTING WORKOUT CHALLENGE | EBASKETBALLCOACH.COM



DAILY WORKOUTS

-

SHOOTING WORKOUTS 1-5

WORKOUT

	Form Shooting: 2-3 sets of 5 shots	/5	/5	/5
DAY 1	Elbow to Elbow: 2-3 sets of 20 shots	/20	/20	/20
	Free Throws: 2-3 sets of 10 shots	/10	/10	/10
	5 Spots: 2-3 sets of 10 shots	/10	/10	/10
	Pull Ups: 1-2 sets of 20 shots	/20	/20	
	Curl Screen: 2-3 sets of 10 shots	/10	/10	/10
DAY 3	Beat the Cone: 2-3 sets of 20 shots	/20	/20	/20
	Pump & Go: 2-3 sets of 20 shots	/20	/20	/20
	Spin to Win: 2-3 sets of 20 shots	/20	/20	/20
	Form Shooting: 2-3 sets of 5 shots	/5	/5	/5
	5 Spot 3s: 2-3 sets of 10 shots	/10	/10	/10
DAY 4	Flare Screen: 2-3 sets of 10 shots	/10	/10	/10
	Pull Up 3s: 1-2 sets of 10 shots	/10	/10	
	Curl Screen: 2-3 sets of 10 shots	/5	/5	/5
	Flare Screen: 2-3 sets of 10 shots	/10	/10	/10
DAY 5	Elbow to Elbow: 1-2 sets of 15 shots	/10	/10	
	Free Throws: 1-2 sets of 10 shots	/10	/10	

SHOOTING WORKOUTS 6-10

WORKOUT

	Elbow to Elbow: 2-3 sets of 10 shots		/10	/10	/10
	Beat the Cone Pull Ups: 1-2 sets of 20 shots		/20	/20	
DAY 6	Curl Screen: 2-3 sets of 10 shots		/10	/10	/10
	5 Spots: 1-2 sets of 10 shots		/10	/10	
	Free Throws: 2-3 sets of 10 shots		/10	/10	/10
	Form Shooting: 2-3 sets of 5 shots		/5	/5	/5
	5 Spot 3s: 2-3 sets of 10 shots		/10	/10	/10
🗆 DAY 7	Curl Screen 3s: 2-3 sets of 10 shots	_	/10	/10	/10
	Pump & Go Finish: 1-2 sets of 25 shots		/25	/25	
	5 Spots: 2-3 sets of 10 shots		/20	/20	/20
DAY 8	5 Spots - Front Pivot: 2-3 sets of 10 shots		/20	/20	/20
	5 Spots - Reverse Pivot: 2-3 sets of 10 shots	_	/20	/20	/20
	5 Spots – Pullups: 2-3 sets of 20 shots	_	/10	/10	/10
	Form Shooting: 2-3 sets of 5 shots		/5	/5	/5
	Elbow to Elbow: 2-3 sets of 20 shots		/10	/10	/10
	Spin to Win: 1-2 sets of 20 shots. Player does 1 push-up for each missed layup.		/20	/20	
_ DAY 10	Pull ups: 2-3 sets of 15 shots		/15	/15	/15
	Pump & Go: 2-3 sets of 15 shots		/15	/15	/15
	Pull Up 3s: 2-3 sets of 10 shots	—	/10	/10	/10

SHOOTING WORKOUTS 11-15

WORKOUT

	Form Shooting: 1-2 sets of 10 shots	/10	/10	
	5 Spots: 2-3 sets of 10 shots	/10	/10	/10
DAY 11	5 Spot 3s: 2-3 sets of 10 shots	/10	/10	/10
	Curl Screen: 1-2 sets of 20 shots	/20	/20	
	Flare Screen: 1-2 sets of 15 shots	/15	/15	/15
	Beat the Cone Pullups: 1-2 sets of 20 shots	/20	/20	
	Elbow to Elbow Pullups: 2-3 sets of 20 shots	/20	/20	/20
DAY 12	Pull Ups: 2-3 sets of 10 shots	/10	/10	/10
	Free Throws: 2-3 sets of 10 shots	/10	/10	/10
	Form Shooting: 2-3 sets of 5 shots	/5	/5	/5
	Curl Screen: 2-3 sets of 15 shots	/15	/15	/15
DAY 13	Flare Screen: 2-3 sets of 20 shots	/20	/20	/20
	Free Throws: 2-3 sets of 10 shots. Must make at least 8/10. Do 5 pushups for every extra miss.	/10	/10	/10
	Spots - Faceup: 2-3 sets of 5 shots	/5	/5	/5
DAY 14	Spin to Win - Faceup: 1-2 sets of 20 shots	/20	/20	
	Pull Ups: 1-2 sets of 15 shots	/15	/15	
DAY 15	Beat the Cone: 1-2 sets of 25 shots	/5	/5	/5
	Pull Up 3s: 2-3 sets of 10 shots	/15	/15	/15
	Elbow to Elbow 1-2 sets of 25 shots	/20	/20	/20
	Free Throws: 3 sets of 2 shots. Run a sprint after each set. Run 2 sprints if you miss a free throw.	/10	/10	/10

SHOOTING WORKOUTS 16-20

WORKOUT

	Curl Screen: 1-2 sets of 20 shots	/20	/20	
	Free Throws: 2 set of 2 shots	/2		
⊐DAY 16	Curl Screen – Dribble Pull Ups: 1-2 sets of 20 shots	/20	/20	
JUAIIU	Free Throws: 1 set of 2 shots	/2		
	Curl Screen – Stepback Dribble: 1-2 sets of 20 shots	/20	/20	
	Free Throws: 3 sets of 2 shots	/2	/2	/2
	Form Shooting: 2-3 sets of 5 shots	/5	/5	/5
	5 Spot 3s: 2-3 sets of 10 shots	/10	/10	/10
DAY 17	Flare Screen - Fade: 1-2 sets of 15 shots	/15	/15	
	Pump & Go: 1-2 sets of 20 shots	/20	/20	
	Pull Ups: 2-3 sets of 20 shots	/20	/20	/20
DAY 18	Spin to Win - Faceup: 2-3 sets of 20 shots	/20	/20	/20
	Pump & Go Pull Ups: 2-3 sets of 20 shotss	/20	/20	/20
	Free Throws: 2-3 sets of 10 shots. Run 1 sprint for every miss.	/10	/10	/10
	Curl Screen – Finish at Hoop: 2-3 sets of 20 shots	/20	/20	/20
	Spin to Win: 1-2 sets of 20 shots	/20	/20	
¬NAY 19	Beat the Cone: 2-3 sets of 10 shots	/10	/10	/10
	Pump & Go: 1-2 sets of 15 shots	/15	/15	
	Free Throws: 2-3 sets of 10 shots	/10	/10	/10
	Form Shooting: 2-3 sets of 5 shots	/5	/5	/5
DAY 20	5 Spots: 1-2 sets of 20 shots	/20	/20	
	Elbow to Elbow: 1-2 sets of 10 shots	/20	/20	

SHOOTING WORKOUTS 21-25

WORKOUT

	:	1		
	Form Shooting: 1-2 sets of 10 shots	/10	/10	
DAY 21	Curl Screen: 2-3 sets of 15 shots	/15	/15	/15
	Beat the Cone: 2-3 sets of 20 shots	/20	/20	
	5 Spots: 2-3 sets of 10 shots	/10	/10	/10
DAY 22	Pull Ups: 1-2 sets of 20 shots	/20	/20	
	Curl Screen – Pull Ups: 2-3 sets of 20 shots	/20	/20	/20
DAY 23	Form Shooting: 2-3 sets of 5 shots	/5	/5	/5
	Elbow to Elbows: 1-2 sets of 25 shots	/25	/25	
	Spin to Win: 2 sets of 20 shots. Run a sprint for every miss.	/20	/20	
	Free Throws: 2-3 sets of 10 shots	/10	/10	/10
	5 Spots: 1-2 sets of 10 shots	/5	/5	/5
	5 Spots - Front Pivot: 1-2 sets of 10 shots	/10	/10	/10
day 24	5 Spots – Reverse Pivot: 1-2 sets of 10 shots	/10	/10	/10
	Spin to Win – Faceup: 1-2 sets of 10 shots	/10	/10	
DAY 25	Form Shooting: 1-2 sets of 5 shots	/5	/5	
	Pull Ups: 2-3 sets of 10 shots	/10	/10	/10
	Pull Up 3s: 2-3 sets of 10 shots	/10	/10	/10
	Pump & Go – Live Dribble: 1-2 sets of 15 shots	/15	/15	

SHOOTING WORKOUTS 26-30

WORKOUT

	Form Shooting: 1-2 sets of 10 shots	/10	/10	
	Elbow to Elbow: 2-3 sets of 20 shots	/20	/20	/20
🗆 DAY 26	5 Spots: 1-2 sets of 20 shots	/20	/20	
	Pull Ups: 2-3 sets of 15 shots	/15	/15	
	Free Throws: 2-3 sets of 10 shots	/10	/10	/10
	5 Spot 3s: 2-3 sets of 5 shots	/5	/5	/5
	Flare Screen: 2-3 sets of 10 shots	/10	/10	/10
day 27	Flare Screen – Pump & Go: 2-3 sets of 10 shots	/10	/10	/10
	Free Throws: 1-2 sets of 10 shots	/10	/10	
DAY 28	Elbow to Elbow – Layups: 2-3 sets of 25 shots	/25	/25	/25
	Elbow to Elbow – Pull Ups: 2-3 sets of 20 shots	/20	/20	/20
	Elbow to Elbow: 2-3 sets of 15 shots	/15	/15	/15
	Free Throws: 2 sets of 10 shots. Player must do 5 pushups for every miss.	/10	/10	
	Form Shooting: 2-3 sets of 5 shots	/5	/5	/5
DAY 29	Beat the Cone: 2-3 sets of 20 shots	/20	/20	
	Pull Up 3s: 2-3 sets of 10 shots	/10	/10	/10
DAY 30	Curl Screen: 2-3 sets of 20 shots	/5	/5	/5
	Elbow to Elbow: 1-2 sets of 25 shots	/20	/20	/20
	Free Throws: 2-3 sets of 10 shots. Player must do a windsprint for every miss.	/20	/20	

WORKOUT CALENDAR

1	2	3	4	5
Form Shooting: 2-3 x 5 Elbow to Elbow: 2-3 x 10 Free Throws: 2-3 x 10	5 Spots: 2-3 x 10 Pull Ups: 1-2 x 20 Curl Screen: 2-3 x 10	Beat the Cone: 2-3 x 20 Pump & Go: 2-3 x 20 Spin to Win: 2-3 x 20	Form Shooting: 2-3 x 5 Spot 3s: 2-3 x 10 Flare Screen: 2-3 x 10 Pull Up 3s: 1-2 x 10	Curl Screen: 2-3 x10 Flare Screen: 2-3 x10 Elbow to Elbow: 1-2 x 15 Free Throws: 1-2 x 10
6 Elbow to Elbow: 2-3 x 10 Beat the Cone Pull Ups: 1-2 x 20 Curl Screen: 2-3 x 10 5 Spots: 1-2 x 10	7 Form Shooting: 2-3 x 5 5 Spot 3s: 2-3 x 10 Curl Screen 3s: 2-3 x 10 Pump & Go Finish: 1-2 x 25	8 5 Spots: 2-3 x 10 5 Spots - Front Pivot: 2-3 x 10 5 Spots - Reverse Pivot: 2-3 x 10 5 Spots - Pullups: 2-3 x 20	9 Form Shooting: 2-3 x 5 Elbow to Elbow: 2-3 x 20 Spin to Win: 1-2 x 20. 1 push-up for each missed layup.	10 Pull ups: 2-3 x 15 Pump & Go: 2-3 x 15 Pull Up 3s: 2-3 x 10
Free Throws: 2-3 x 10 11 Elbow to Elbow: 2-3 x 10 Beat the Cone Pull Ups: 1-2 x 20 Grad Cone Pull Ups: 1-2 x 20	12 Form Shooting: 2-3 × 5 5 Spot 3s: 2-3 × 10	13 5 Spots: 2-3 x 10 5 Spots - Front Pivot: 2-3 x 10	14 Form Shooting: 2-3 x 5 Elbow to Elbow: 2-3 x 20	15 Pull ups: 2-3 x 15 Pump & Go: 2-3 x 15 Pump & I 10
Curl Screen: 2-3 x 10 5 Spots: 1-2 x 10 Free Throws: 2-3 x 10	Curl Screen 3s: 2-3 × 10 Pump & Go Finish: 1-2 × 25	5 Spots - Reverse Pivot: 2-3 x 10 5 Spots - Pullups: 2-3 x 20	Spin to Win: 1-2 x 20. 1 push-up for each missed layup.	Pull Up 3s: 2-3 x 10
Curl Screen: 1-2 x 20 Free Throws: 1 x 2 Curl Screen – Dribble Pull Ups: 1-2 x 20 Free Throws: 1 x 2 Curl Screen – Stepback Dribble: 1-2 x 20 Free Throws: 3 x 2	Form Shooting: 2-3x 5 Spot 3s: 2-3x 10 Flare Screen - Fade: 1-2x 15 Pump & Go: 1-2x 20	Pull Ups: 2-3 x 20 Spin to Win Pull Ups: 2-3 x 20 Pump & Go Pull Ups: 2-3 x 20 Free Throws: 2-3 x 10. 1 sprint for every miss.	Curl Screen - Finish at Hoop: 2-3 x 20 Spin to Win: 1-2 x20 Beat the Cone: 2-3 x 10 Pump & Go: 1-2 x 15 Free Throws: 2-3 x 10	Form Shooting: 2-3 x 5 Spots: 1-2 x 20 Elbow to Elbow: 1-2 x 10
Form Shooting: 1-2 x 10 Curl Screen: 2-3 x 15 Beat the Cone: 2-3 x 20	5 Spots: 2-3 x 10 Pull Ups: 1-2 x 20 Curl Screen – Pull Ups: 2-3 x 20	Form Shooting: 2-3 x 5 Elbow to Elbow: 1-2 x 25 Spin to Win: 2 x 20. 1 sprint for every miss. Free Throws: 2-3 x 10	5 Spots: 1-2 x 10 5 Spots - Front Pivot: 1-2 x 10 5 Spots - Reverse Pivot: 1-2 x 10 Spin to Win - Faceup: 1-2 x 10	Form Shooting: 1-2 x 5 Pull Ups: 2-3 x 10 Pull Up 3s: 2-3 x 10 Pump & Go - Live Dribble: 1-2 x 15
26	27	28	29	30
Form Shooting: 1-2 x 10 Elbow to Elbow: 2-3 x 20 5 Spots: 1-2 x 20 Pull Ups: 2-3 x 15 Free Throws: 2-3 x 10	5 Spot 3 : 2-3 x 5 Flare Screen: 2-3 x 10 Flare Screen – Pump & Go: 2-3 x 10 Free Throws: 1-2 x 10	Elbow to Elbow - Layups: 2-3 x 25 Elbow to Elbow - Pull Ups: 2-3 x 20 Elbow to Elbow: 2-3 x 15 Free Throws: 2 x 10.Player must do 5 pushups for every miss.	5 Spots: 1-2 × 10 5 Spots - Front Pivot: 1-2 × 10 5 Spots - Reverse Pivot: 1-2 × 10 Spin to Win - Faceup: 1-2 × 10	Form Shooting: 1-2 x 5 Pull Ups: 2-3 x 10 Pull Up 3s: 2-3 x 10 Pump & Go - Live Dribble: 1-2 x 15

30 DAY SHOOTING WORKOUT CHALLENGE | EBASKETBALLCOACH.COM

